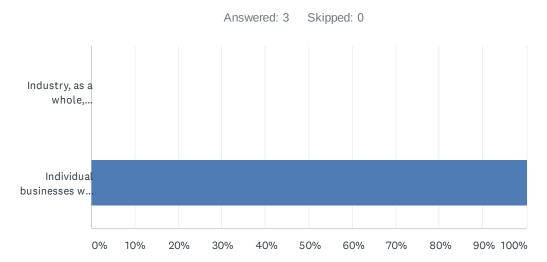
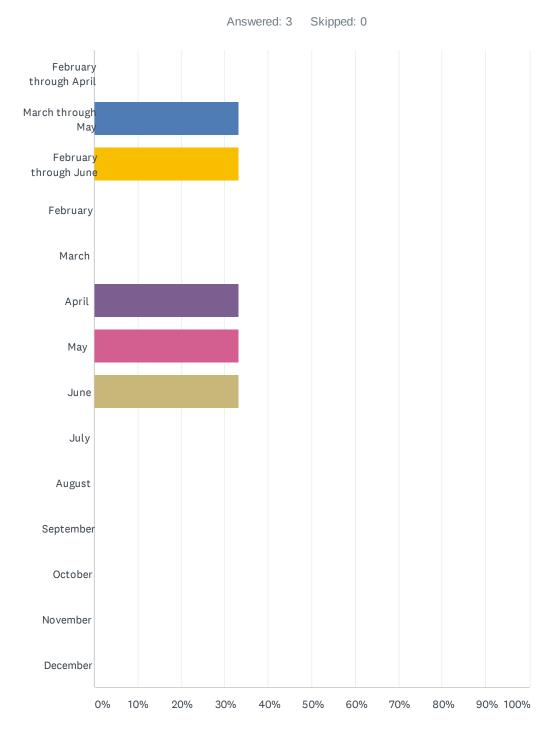
Q1 Should the financial assistance payments be based on individual business losses of >35% in gross revenue or when the industry, as a whole, experiences a >35% loss in gross revenue?



| ANSWER CHOICES | RESPONSES | |
|---|-----------|---|
| Industry, as a whole, experiences a >35% loss. | 0.00% | 0 |
| Individual businesses who experience a >35% loss, some may not experience a loss. | 100.00% | 3 |
| TOTAL | | 3 |

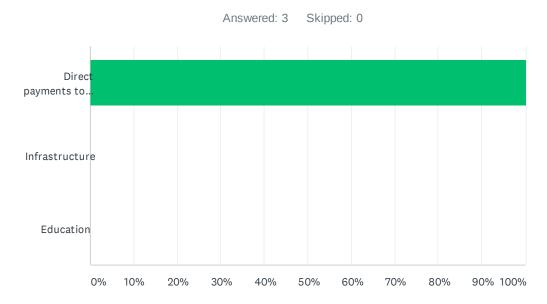
Q2 Which month(s) in 2020 should be considered to determine financial assistance payments for businesses that have realized a >35% loss from their previous 5-year average? Select all that apply.



NH Fish & Game CARES Seafood Processors and Dealers Survey

| ANSWER CHOICES | RESPONSES | |
|------------------------|-----------|---|
| February through April | 0.00% | 0 |
| March through May | 33.33% | 1 |
| February through June | 33.33% | 1 |
| February | 0.00% | 0 |
| March | 0.00% | 0 |
| April | 33.33% | 1 |
| May | 33.33% | 1 |
| June | 33.33% | 1 |
| July | 0.00% | 0 |
| August | 0.00% | 0 |
| September | 0.00% | 0 |
| October | 0.00% | 0 |
| November | 0.00% | 0 |
| December | 0.00% | 0 |
| Total Respondents: 3 | | |

Q3 How should financial assistance payments be distributed?

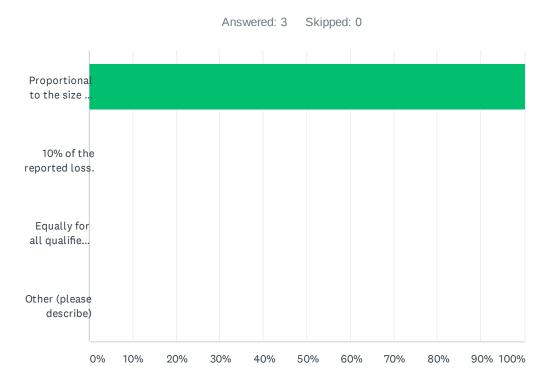


| ANSWER CHOICES | RESPONSES | |
|------------------------------------|-----------|---|
| Direct payments to license holders | 100.00% | 3 |
| Infrastructure | 0.00% | 0 |
| Education | 0.00% | 0 |
| TOTAL | | 3 |

Q4 If you answered Infrastructure in Question 3, what infrastructure project would you like to see the funds used for?

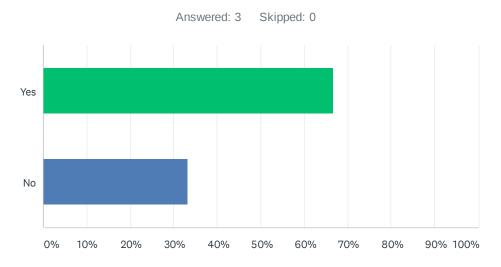
Answered: 0 Skipped: 3

Q5 How should financial assistant payments be distributed



| ANSWER CHOICES | RESPONS | SES |
|---|---------|-----|
| Proportional to the size of the dealer or processor reported loss in gross revenue: Dealers - dealer reported total dollar value. Processors - self-reported with supplied documentation. | 100.00% | 3 |
| 10% of the reported loss. | 0.00% | 0 |
| Equally for all qualified seafood dealers and processors. | 0.00% | 0 |
| Other (please describe) | 0.00% | 0 |
| TOTAL | | 3 |

Q6 Should there be a financial assistance payment limitation (cap)?



| ANSWER CHOICES | RESPONSES | |
|----------------|-----------|---|
| Yes | 66.67% | 2 |
| No | 33.33% | 1 |
| TOTAL | | 3 |