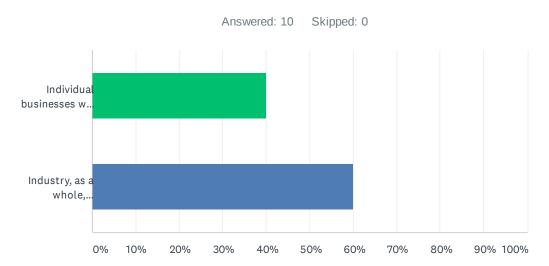
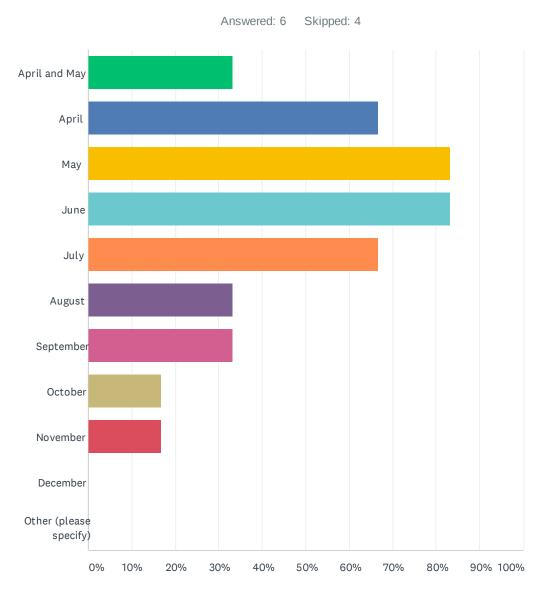
Q1 Should the financial assistance payments be based on individual business losses of >35% or when the For-Hire fishing industry, as a whole, experiences a >35% loss?



ANSWER CHOICES	RESPONSES	
Individual businesses who experience a >35% loss, some may not experience a loss.	40.00%	4
Industry, as a whole, experiences a >35% loss.	60.00%	6
TOTAL		10

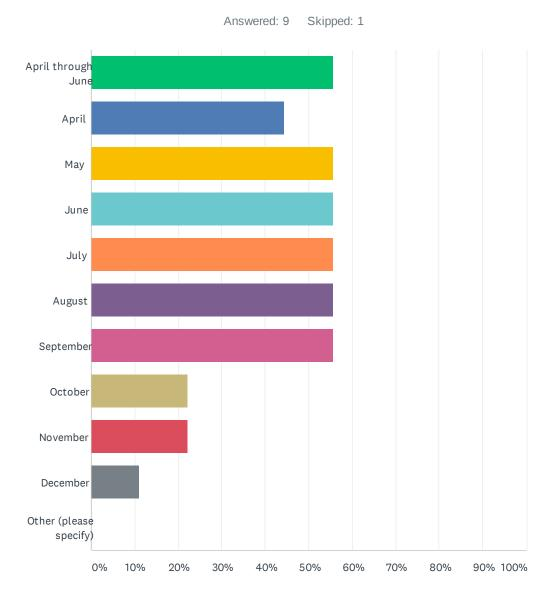
Q2 Which month(s) in 2020 should be considered to determine financial assistance payments for Party Boats that have realized a >35% loss from their previous 5-year average? Only answer if a party boat license holder.Select all that apply.



NH Fish & Game CARES ACT For-Hire Survey

ANSWER CHOICES	RESPONSES	
April and May	33.33%	2
April	66.67%	4
May	83.33%	5
June	83.33%	5
July	66.67%	4
August	33.33%	2
September	33.33%	2
October	16.67%	1
November	16.67%	1
December	0.00%	0
Other (please specify)	0.00%	0
Total Respondents: 6		

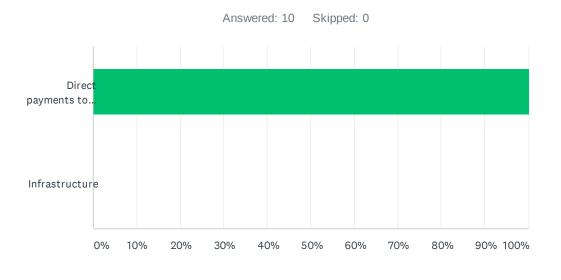
Q3 Which month(s) in 2020 should be considered to determine financial assistance payments for Charter Boats that have realized a >35% loss from their previous 5-year average? Only answer if a charter boat license holder.Select all that apply.



NH Fish & Game CARES ACT For-Hire Survey

ANSWER CHOICES	RESPONSES	
April through June	55.56%	5
April	44.44%	4
Мау	55.56%	5
June	55.56%	5
July	55.56%	5
August	55.56%	5
September	55.56%	5
October	22.22%	2
November	22.22%	2
December	11.11%	1
Other (please specify)	0.00%	0
Total Respondents: 9		

Q4 How should financial assistance payments be distributed?

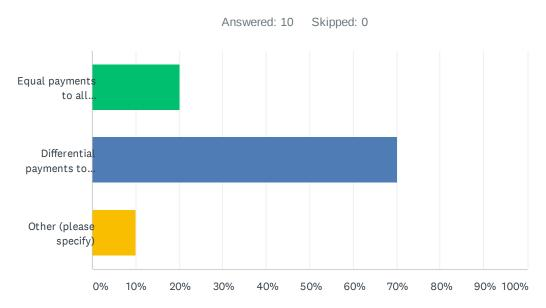


ANSWER CHOICES	RESPONSES	
Direct payments to license holders	100.00%	10
Infrastructure	0.00%	0
TOTAL		10

Q5 If you answered Infrastructure in Question 4, what infrastructure project would you like to see the funds used for?

Answered: 0 Skipped: 10

Q6 How should financial assistant payments be allocated to qualified Charter and Party businesses?



ANSWER CHOICES	RESPONSES	
Equal payments to all qualified boats.	20.00%	2
Differential payments to qualified Charter and Party boats. The value for each would be proportional to the value of losses for each type of boat (based on trips for Charter businesses and angler counts for Party businesses).	70.00%	7
Other (please specify)	10.00%	1
TOTAL		10