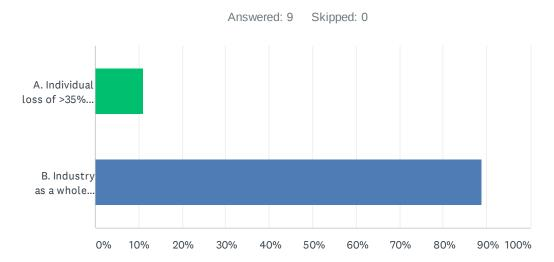
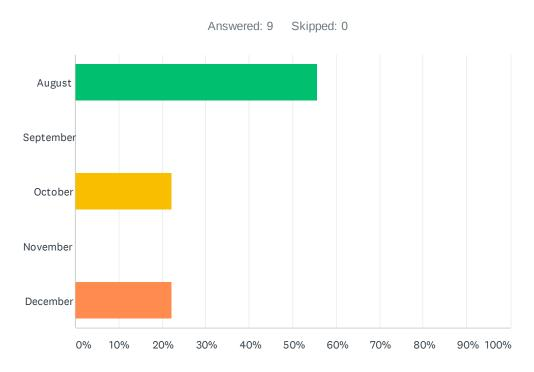
## Q1 Should the financial assistance payments be conditioned on individual loss of >35% or when the industry as a whole experiences a >35% loss?



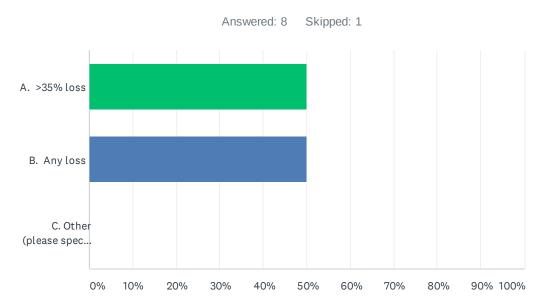
| ANSWER CHOICES   | RESPONSES |   |
|--|-----------|---|
| A. Individual loss of >35% (some may not experience a >35% loss) | 11.11%    | 1 |
| B. Industry as a whole experiences a >35% loss                   | 88.89%    | 8 |
| TOTAL  |           | 9 |

Q2 If the industry as a whole does not experience >35% loss, which month should trigger a payout of the financial assistance payments? For guidance, the below table shows the 4-year average harvest revenue per month.



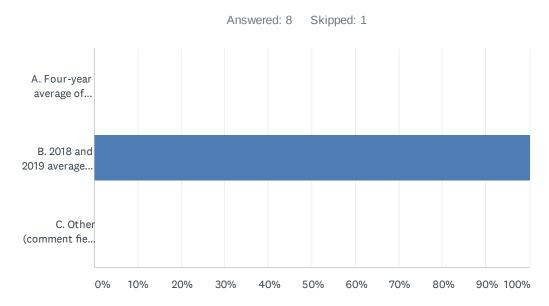
| ANSWER CHOICES | RESPONSES |   |
|----------------|-----------|---|
| August         | 55.56%    | 5 |
| September      | 0.00%     | 0 |
| October        | 22.22%    | 2 |
| November       | 0.00%     | 0 |
| December       | 22.22%    | 2 |
| TOTAL          |           | 9 |

## Q3 If you answered (B) to Question 1; then: Once the overall aquaculture industry realizes a >35% loss, should the relief funds be provided for the individual farms that experienced which level of loss?



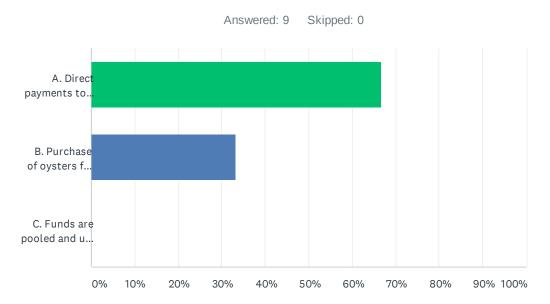
| ANSWER CHOICES                       | RESPONSES |   |
|--------------------------------------|-----------|---|
| A. >35% loss                         | 50.00%    | 4 |
| B. Any loss                          | 50.00%    | 4 |
| C. Other (please specify percentage) | 0.00%     | 0 |
| TOTAL                                |           | 8 |

Q4 If you answered (B) to Question 1: Provide financial assistance based on proportional loss for individual farms using which of the following? The below table provides information on monthly average revenues in four and two-year time periods.



| ANSWER CHOICES  | RESPONSES |   |
|---|-----------|---|
| A. Four-year average of revenue or average revenue for years harvesting if less than four years | 0.00%     | 0 |
| B. 2018 and 2019 average of revenue   | 100.00%   | 8 |
| C. Other (comment field in survey)  | 0.00%     | 0 |
| TOTAL   |           | 8 |

## Q5 How should financial assistance payments be distributed?



| ANSWER CHOICES   | RESPONS | SES |
|--|---------|-----|
| A. Direct payments to individual farms (no minors)   | 66.67%  | 6   |
| B. Purchase of oysters from farms that have product for restoration projects   | 33.33%  | 3   |
| C. Funds are pooled and used for? (Harvesters as a group will need to collaborate to determine needs for the industry as a whole. With examples, refrigerator truck, ice machine for aquaculture only, etc.) | 0.00%   | 0   |
| TOTAL  |         | 9   |